India

Country context

Total population¹ 1,081,228,792 Surviving infants¹ 23,479,000 Infant mortality rate (deaths under 12 **62** months/1000)1 Child mortality rate (deaths under 5 81 $years/1000)^{1}$ Amount spent on health/person² \$24

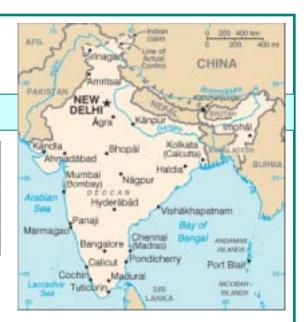
GAVI specific information

Financial Sustainability Plan (FSP) Due 2004

Data Quality Audit (DQA) Not required


Last progress report Received 2003

- $1. \ \ United \ Nations \ Population \ Division, \ estimates \ for \ 2004$
- 2. 2003 World Health Report, World Health Organization, "Per capita total expenditure on health at average exchange rate (\$US)"
- 3. World Bank, 2002 GNI



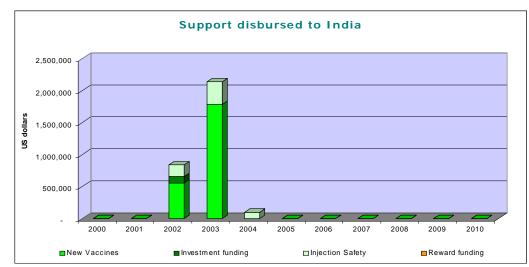
GAVI/Vaccine Fund support

Gross National Income (GNI per capita)3



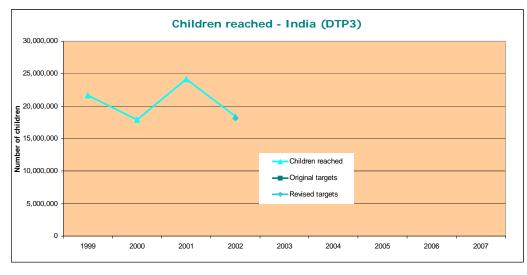
INS – Injection Safety Support *** ISS – Immunization Services Support, can include onetime payment of \$100,000 *** NVS – New and Under-used Vaccine Support

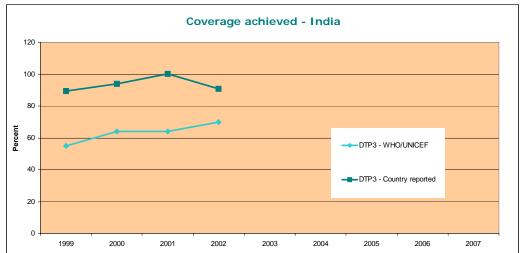
\$470





Country outcomes





Select indicators

Immunization system performance

% districts reporting greater than 80% coverage (DTP3) 1: -

% districts reporting less than 50% coverage (DTP3) 1: -

% dropout DTP3 vs. DTP11: 9%

1. 2003 Joint Reporting Form, WHO/UNICEF

2. 2003 World Health Report, World Health Organization

Other indicators

% of districts supplied with adequate number of AD syringes1:

% wastage for hep B, Hib1: 20%, -

Financial sustainability

Total expenditure on health as % of GDP²: 5.1%

What percentage of routine vaccine costs was financed by the government (including loans)1: 98%

% new vaccines paid for by GAVI: -





