Chad

Country context

Total population¹ 8,853,837 Surviving infants¹ 370,000 Infant mortality rate (deaths under 12 113 months/1000)1 Child mortality rate (deaths under 5 **195** years/1000)1 Amount spent on health/person² \$5

GAVI specific information

Financial Sustainability Plan (FSP) Due 2005

Data Quality Audit (DQA) Scheduled 2005

Last progress report Due 2004

 $1. \ \ United \ Nations \ Population \ Division, \ estimates \ for \ 2004$

2. 2003 World Health Report, World Health Organization, "Per capita total expenditure on health at

average exchange rate (\$US)

3. World Bank, 2002 GNI



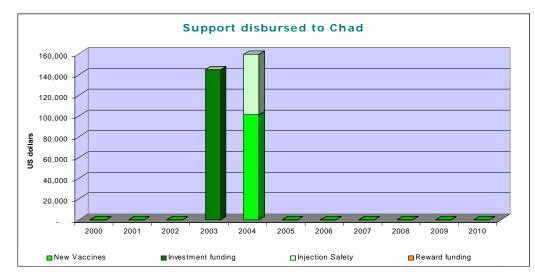
GAVI/Vaccine Fund support

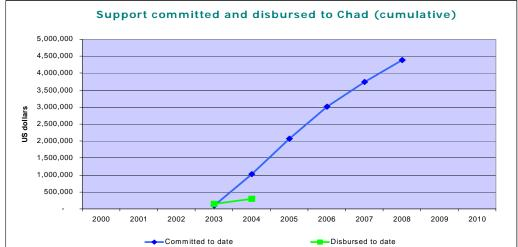
Gross National Income (GNI per capita)3



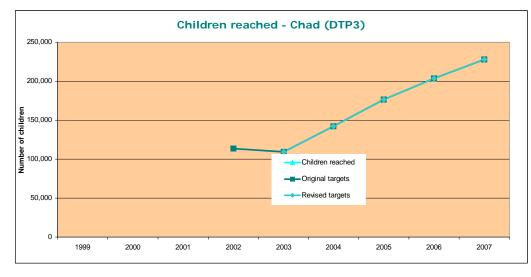
INS – Injection Safety Support *** ISS – Immunization Services Support, can include onetime payment of \$100,000 *** NVS – New and Under-used Vaccine Support

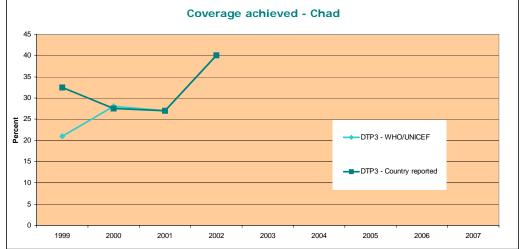
\$210





Country outcomes





Select indicators

Immunization system performance

Other indicators

Financial sustainability

% districts reporting greater than 80% coverage (DTP3) 1: 7%

% of districts supplied with adequate number of AD syringes1:

Total expenditure on health as % of GDP²: 2.6%

% districts reporting less than 50% coverage (DTP3) 1: 76%

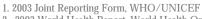
What percentage of routine vaccine costs was financed by the

% wastage for hep B, Hib1: -

% dropout DTP3 vs. DTP1¹: 41%

government (including loans)1: 64%

% new vaccines paid for by GAVI: 70%



2. 2003 World Health Report, World Health Organization





